GW3-QM



#### Description

**Character:** 

Good sensitivity to alcohol gas

Long life and low cost

Simple drive circuit

Sensitive material of GW3-QM gas sensor is  $SnO_2$ , which with lower conductivity in clean air. When the target alcohol gas exist, The sensor's conductivity is more higher along with the gas concentration rising. Please use simple electrocircuit, Convert change of conductivity to correspond output signal of gas concentration.

GW3-QM gas sensor has high sensitity to Alcohol, and has good resistance to disturb of gasoline, smoke and vapor. The sensor could be used to detect alcohol with different concentration, it is with low cost and suitable for different application.

## Application:

Vehicel alcohol detector

Portable alcohol detector

#### **Technical Data**

Sensor Type	Standard Encapsulation	Detection Gas	Concentration
Semiconductor	Bakelite (Black Bakelite)	Alcohol gas	0.04-4mg/l alcohol

# **Ordering Information**

Packaging	Each Bulk	MOQ	Package
Bulk	1000pcs	1000pcs	φ19

#### **Standard Circuit Condition**

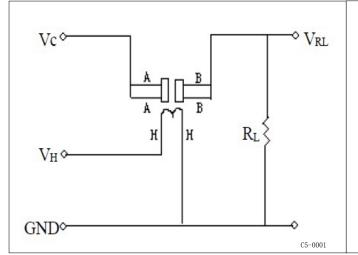
Loop Voltage	Heater Voltage Load Resistance		Preheat time	
≤24V	5. $0 \pm 0.2 V$	Adjustable	Over 48 hours	

# **Smoke Sensor**



# GW3-QM

# Test circuit



# **Circuit Description**

The above is basic test circuit of the sensor. The sensor need to be put 2 voltage, Heater voltage ( $V_H$ ) and test voltage ( $V_C$ ). $V_H$ used to supply certified working temperature to the sensor, while $V_C$ used to detect voltage ( $V_{RL}$ ) on load resistance
( $R_L$ ) whom is in series with sensor. The sensor has light polarity, Vc need DC power. $V_C$ and $V_H$ could use same power circuit with precondition to assure performance of sensor. In order to make the sensor with better performance, suitable $R_L$ value is needed:

# **Electrical Specification**

Standard Circuit Condition return circuit DC Voltage: Vc $\leq$ 24V heating voltage (AC or DC) 5.0V $\pm$ 0.2V load resistance  $R_L$  adjustable

Parameter	Symbol	Test Conditions	Тур	Units
Heater Resistance	R <sub>H</sub>	DC VC $\leq 24V$	31 ± 3	Ω
Heater consumption	P <sub>H</sub>	AC or DC $V_H = 5.0 \pm 0.2V$ R <sub>L</sub> : adjustable	≤900	mW
Sensing Resistance	Rs	in 0.4mg/l alcohol	2 ~ 20	ΚΩ
Sensitivity	S	Rs(in air)/Rs(in 0.4mg/l alcohol)	≥5	
Slope	α	R300ppm/R100ppm Alcohol	≤0.6	
Tem	То		$20\pm2$	°C
Humidity	R <sub>H</sub>		$65 \pm 5$	%

Power of Sensitivity body(Ps):

$$Ps=Vc^2 \times Rs/(Rs+R_I)^2$$

Resistance of sensor(Rs):

 $Rs=(Vc/V_{RL}-1)\times R_L$ 

# **Smoke Sensor**



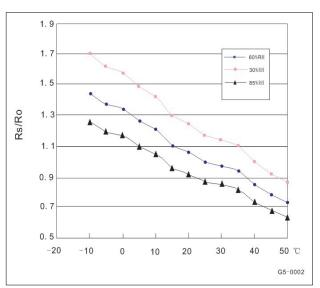
# GW3-QM

# Sensitivity Characteristic

# 1 0.2

Ordinate means resistance ratio of the sensor (Rs/Ro), abscissa is concentration of gases. Rs means resistance in different gases, Ro means resistance of sensor in 0.4mg/l alcohol .All test are under standard test conditions.

## **Temperature VS Humidity**



Ordinate means resistance ratio of the sensor (Rs/Ro), Rs means resistance of sensor in 000ppm Butane under different tem. and humidity.Ro eans resistance of the sensor in environment of 1000ppm Methane,  $20^{\circ}C/65\%R_{H}$ 

6			Pa
		1	Gas sen
	4	2	Elec
20mm	3	3	Electro
		4	Heate
		5	Tubular
Н	AB	6	Anti-ex netv
	Н — (()   ) — н	7	Clam
	AB	8	Resir
Ĥ	D5-0001	9	Tub

	Parts	Materials
1	Gas sening layer	SnO <sub>2</sub>
2	Electrode	Au
3	Electrode line	Pt
4	Heater coll	(Ni-Cr) alloy
5	Tubular ceramic	Al <sub>2</sub> O <sub>3</sub>
6	Anti-explosion network	Stainless steel gauze(SUS316 100-mesh)
7	Clamp ring	Copper plating Ni
8	Resin base	Bakelite
9	Tube Pin	Copper plating Ni

Structure and configuration of GW3-QM gas sensor is shown as D5-0001, sensor composed by micro  $Al_2O_3$  ceramic tube, Tin Dioxide (SnO<sub>2</sub>) sensitive layer, measuring electrode and heater are fixed into a crust made by plastic and stainless steel net. The heater provides necessary work conditions for work of sensitive components. The enveloped GW3-QM have 6 pin, 4 of them are used to fetch signals, and other 2 are used for providing heating current.

www.g-tek.com

GW3-QM



#### Follwing conditions must be Prohibited 1 Exposed to organic silicon steam

- 1.1 Organic silicon steam cause sensors invalid, sensors must be avoid exposing to silicon bond, fixature, silicon latex, putty or plastic contain silicon environment
- 1.2 High Corrosive gas

If the sensors exposed to high concentration corrosive gas (such as  $H_2Sz$ ,  $SO_x$ ,  $Cl_2$ , HCl etc), it will not only result in corrosion of sensors structure, also it cause sincere sensitivity attenuation.

Alkali,Alkali metals salt, halogen pollution
The sensors performance will be changed badly if sensors be sprayed polluted by alkali metals salt

especially brine, or be exposed to halogen such as fluorin.

1.4 Touch water

Sensitivity of the sensors will be reduced when spattered or dipped in water.

1.5 Freezing

Do avoid icing on sensor'surface, otherwise sensor would lose sensitivity.

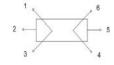
1.6 Applied voltage higher

Applied voltage on sensor should not be higher than stipulated value, otherwise it cause down-line or heater damaged, and bring on sensors' sensitivity characteristic changed badly

1.7 Voltage on wrong pins

For 6 pins sensor, if apply voltage on 1, 3 pins or 4, 6 pins, it

will make lead broken, and without signal when apply on 2, 4 pins



# 2 Following conditions must be avoided

2.1 Water Condensation

Indoor conditions, slight water condensation will effect sensors performance lightly. However, if water condensation on sensors surface and keep a certain period, sensor' sensitivity will be decreased.

2.2 Used in high gas concentration

No matter the sensor is electrified or not, if long time placed in high gas concentration, if will affect sensors characteristic.

2.3 Long time storage

The sensors resistance produce reversible drift if it's stored for long time without electrify, this drift is related with storage conditions. Sensors should be stored in airproof without silicon gel bag with clean air. For the sensors with long time storage but no electrify, they need long aging time for stbility before using.

2.4 Long time exposed to adverse environment No matter the sensors electrified or not, if exposed to adverse environment for long time, such as high humidity, high temperature, or high pollution etc, it will effect the sensors performance badly.

#### 2.5 Vibration

Continual vibration will result in sensors down-lead response then repture. In transportation or assembling line, pneumatic screwdriver/ultrasonic welding machine can lead this vibration.

2.6 Concussion

If sensors meet strong concussion, it may lead its lead wire disconnected.

2.7 Usage

For sensor, handmade welding is optimal way. If use wave crest welding should meet the following conditions:

- 2.7.1 Soldering flux: Rosin soldering flux contains least chlorine
- 2.7.2 Speed: 1-2 Meter/ Minute
- 2.7.3 Warm-up temperature : 100±20°C
- 2.7.4 Welding temperature :  $250\pm10^{\circ}$ C
- 2.7.5 1 time pass wave crest welding machine If disobey the above using terms, sensors sensitivity will be reduced.